

THAPHIT

2000nm PM Manual VOA for Pulse Power

FEATURES

0

0

APPLICATIONS

Lab

- Low Excess Loss 0
- 0 **Optical Amplifier**

Optical Networks

- Various Splitting Ratio 0
- Wide Passband
- **Power Monitoring** 0 Fiber Sensor 0

0

- High Stability and Reliability 0
- Epoxy Free Optical Path 0

SPECIFICATIONS

Parameter	Unit	Value
Center Wavelength	nm	1900, 1950, 2000, 2050
Bandwidth	nm	+/-20
Attenuation Range	dB	1.0~30
Resolution (<10dB attenuation)	dB	0.3
ER (at lowest attenuation)	dB	≥18
Optical Return Loss	dB	≥45
		PM1550 Panda Fiber or PM1950 Fiber (V)
Fiber Type	-	10/130um PMDC Fiber (O) or 25/400um PMDC Fiber (R)
Fiber Tensile Load	N	5
Max. Thru Average Power	W	0.3, 0.5, 1, 2, 3, 5, 10
Max. Peak Power for Pulse	kW	0.1, 1, 2, 3, 5, 10, 15, 20
Max. Attenuated Average Power	W	2
Operating Temperature	°C	0~50
Storage Temperature	°C	-40~85

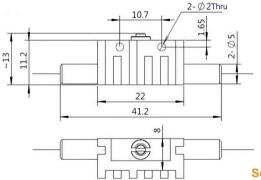
Note: 1. Specifications are for device without connectors; Specifications may change without notice.

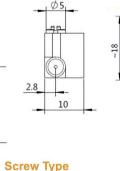
2. To add connectors, IL is 0.3dB higher, RL is 5dB lower, ER is 2dB Lower, Connector key is aligned to slow axis.

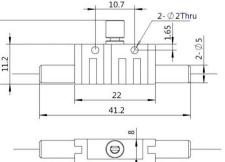
3. Only guarantee 1W continuous wave (CW) power thru testing for connectors added.

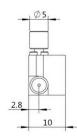
4. Devices for higher optical power or with other type fiber or consigned fiber are also available; Devices can only work in the core of Double Cladding (DC) Fiber, Cladding Power must be stripped before connecting the device.

PACKAGE DIMENSION









Manual Type

ORDERING INFORMATION (PN)

PMAP-NNNN	-	(<mark>C</mark>)	Н	NN	Ρ	NN	- C	С	NN	-CC/CCC
Center Wavelength		Package		Average Power		Peak Power	Fiber Type	Fiber Sleeve	Fiber Length	Connector Type
<mark>1900=</mark> 1900nm		M=Manual Type		<mark>03</mark> =300mW		<mark>01</mark> -100W	2=PM1550Fiber	B= Bare fiber	<mark>05=</mark> 0.5m	N=Without Connector
<mark>1950=</mark> 1950nm		<i>Blank</i> for Screw Type		1- 1W		<mark>1</mark> - 1kW	V=PM1950 Fiber	L= Loose Tube	10=1.0m	FC/APC=FC/APC Connector
2000-2000nm				<mark>2</mark> -2W		<mark>5</mark> = 5kW	0=10/130 PMDC Fiber	<mark>2=</mark> 2mm Cable	<mark>15</mark> =1.5m	LC/PC=LC/PC Connector
<mark>2050-</mark> 2050nm				<mark>10</mark> -10W		<mark>10</mark> -10kW	R=25/400 PMDC Fiber	<mark>3=</mark> 3mm Cable	<mark>20</mark> =2.0m	SC/UPC=SC/UPC Connector

